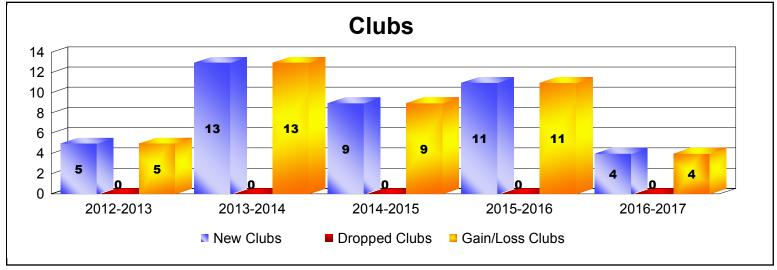
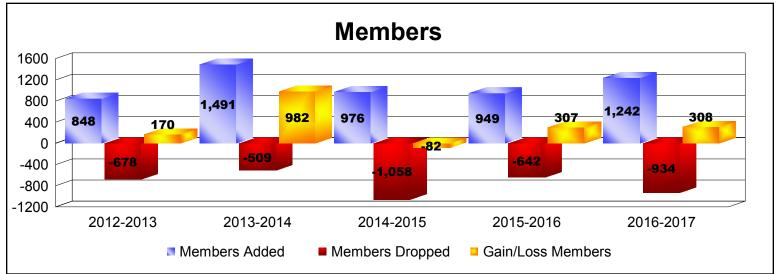
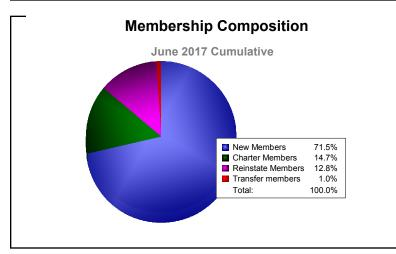
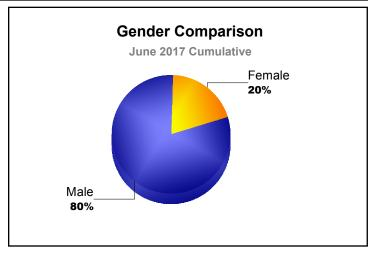
District 3233E2 As of June 2017 Cumulative

Year	New Clubs	Dropped Clubs	Gain/ Loss Clubs	New Members	Charter Members	Reinstate Members	Transfer Members	Total Member Added	Total Members Dropped	Gain/ Loss Members
2012-2013	5	0	5	514	177	152	5	848	-678	170
2013-2014	13	0	13	802	547	138	4	1491	-509	982
2014-2015	9	0	9	591	349	25	11	976	-1058	-82
2015-2016	11	0	11	609	284	53	3	949	-642	307
2016-2017	4	0	4	888	182	159	13	1242	-934	308
Average	8	0	8	681	308	105	7	1101	-764	337









MBR0065 Page 1 of 1 7/21/2017 12:52:08PM